# 2022 EADA Survey

Institution: (127778) User ID: E1277781

## **Screening Questions**

Please answer these questions carefully as your responses will determine which subsequent data entry screens are appropriate for your

instit	ution.	Ci tiicoc	queotiono	arcrany	ao your respondes wiii	determine wine	in oubocquein ac	ata chity ooreci	io die approprie	te for you.	
1. H	ow will	you re	port Opera	ting (G	ame-day) Expenses	;?					
	•	Ву Теа	am	0	Per Participant						
2. Se	elect th	ne type	of varsity s	sports t	teams at your instit	ution.					
	<b>~</b>	Men's	Teams								
	<b>~</b>	Wome	en's Teams								
		Coed <sup>-</sup>	Teams								
3. De	o any c	of your	teams have	e assist	tant coaches?						
	•	Yes									
		<b>~</b>	Men's Team	ıs							
		<b>✓</b>	Women's Te	eams							
			Coed Teams	s							

If you save the data on this screen, then return to the screen to make changes, note the following:

- 1) If you select an additional type of team remember to include associated data for that type of team on subsequent screens;
- If you delete a type of team but have already entered associated data on other screens, all associated data for that type of team will be deleted from subsequent screens. However, because the survey system has to recalculate the totals, you must re-save every screen.

## Sports Selection - Men's and Women's Teams

Select the varsity sports teams at your institution.

Sport	Men's	Women's	Sport	Men's	Women's
Archery			Badminton		
Baseball	<b>✓</b>		Basketball	✓	$\checkmark$
Beach Volleyball			Bowling		
Cross Country			Diving		
Equestrian			Fencing		
Field Hockey			Football		
Golf	$\checkmark$	$\checkmark$	Gymnastics		
Ice Hockey			Lacrosse		
Rifle			Rodeo	$\checkmark$	
Rowing			Sailing		
Skiing			Soccer	$\checkmark$	

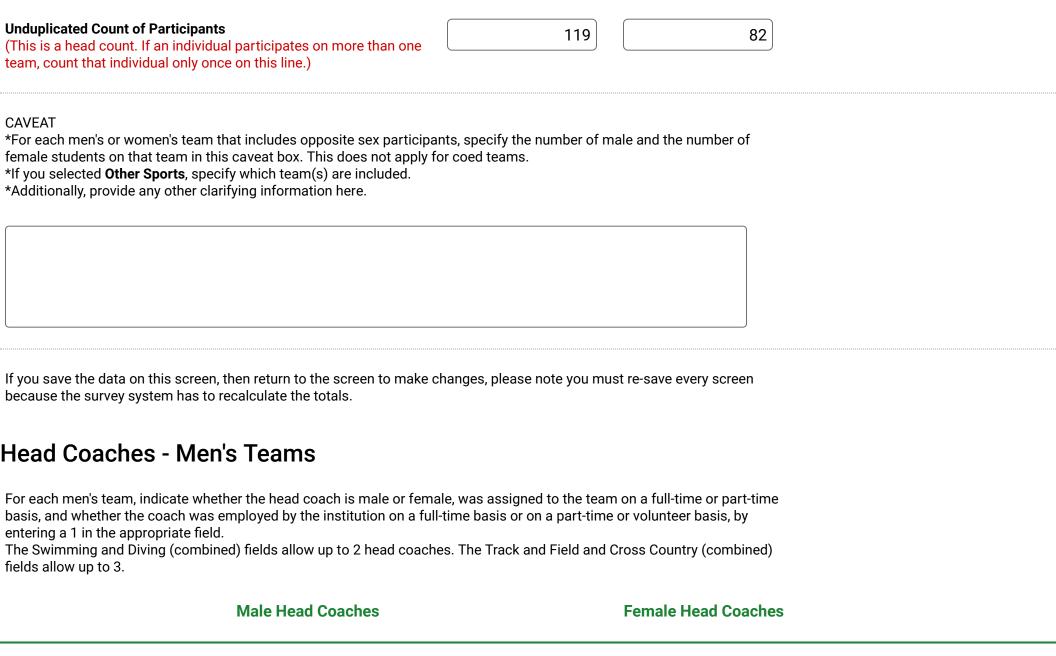
	<b>✓</b>	Squash		
		Swimming and Diving (combined)		
		Table Tennis		
		Tennis		
		Track and Field (Outdoor)		
		Volleyball		
		Weight Lifting		
<b>✓</b>		Other Varsity Sports (Specify sports in the caveat box.)*		
s. or internal use	and does not a	ppear on the EADA Dissemir	nation Website	
	Sports): er Varsity Sports. or internal use	Sports): er Varsity Sports" if you checks. or internal use and does not a	Swimming and Diving (combined)  Table Tennis  Tennis  Track and Field (Outdoor)  Volleyball  Weight Lifting  Other Varsity Sports (Specify sports in the caveat box.)*  Sports):  er Varsity Sports" if you checked the box above. You shou s. or internal use and does not appear on the EADA Disseming	Swimming and Diving (combined)  Table Tennis  Tennis  Track and Field (Outdoor)  Volleyball  Weight Lifting  Other Varsity Sports (Specify sports in the caveat box.)*  Sports):  er Varsity Sports" if you checked the box above. You should only include

If you save the data on this screen, then return to the screen to make changes, note the following: 1) If you select an additional team remember to include associated data for that sport on subsequent screens;  If you delete a sport but have already entered associated data on other screens, all associated data for that sport will be deleted from subsequent screens. However, because the survey system has to recalculate the totals, you must re-save every screen.

## Athletics Participation - Men's and Women's Teams

Enter the number of participants as of the day of the first scheduled contest.

Varsity Teams	Men's Teams	Women's Teams	
Baseball	35		
Basketball	20	10	
Golf	6	5	
Rodeo	13	11	
Soccer	37	17	
Softball		19	
Volleyball		20	
Wrestling	8		
Total Participants Men's and Women's Teams	119	82	



Assigned to

Team on a

Full-Time

Basis

Assigned to

Team on a

Part-Time

**Basis** 

Full-Time

Institution

**Employee** 

Part-Time

Institution

Employee or

Volunteer

Total Head

Coaches

Varsity Teams

Assigned to

Team on a

Part-Time

**Basis** 

Full-Time

Institution

**Employee** 

Part-Time

Institution

Employee or

Volunteer

Assigned to

Team on a

Full-Time

**Basis** 

	1		1				1
Basketball	1		1				1
Golf					1	1	1
Rodeo					1	1	1
Soccer	1		1				1
Wrestling	1		1				1
Coaching Position Totals	4	0	4 0	0	2	2	0 6
CAVEAT							

## Head Coaches - Women's Teams

For each women's team, indicate whether the head coach is male or female, was assigned to the team on a full-time or part-time basis, and whether the coach was employed by the institution on a full-time basis or on a part-time or volunteer basis, by entering a 1 in the appropriate field.

The Swimming and Diving (combined) fields allow up to 2 head coaches. The Track and Field and Cross Country (combined) fields allow up to 3.

Varsity Teams	Team on a	Assigned to Team on a Part-Time Basis	Full-Time Institution Employee	Part-Time Institution Employee or Volunteer	Assigned to Team on a Full-Time Basis	Assigned to Team on a Part-Time Basis	Full-Time Institution Employee	Part-Time Institution Employee or Volunteer	Total Head Coaches
Basketball	1		1						1
Golf						1	1		1
Rodeo						1	1		1
Soccer	1		1						1
Softball					1		1		1
Volleyball	1		1						1
Coaching Position Totals	3	0	3	0	1	2	3	0	6
CAVEAT									

## Head Coaches' Salaries - Men's and Women's Teams

Enter only salaries and bonuses that your institution pays head coaches as compensation for coaching. Do not include benefits on this screen.

Do not include volunteer coaches in calculating the average salary and the Full-Time Equivalent (FTE) Total.

For help calculating the FTE total click on the Instructions link on this screen.

Men's Teams	Women's Teams	
30,001	29,998	
6	6	
0	0	
39,562	39,558	
4.55	4.55	
	39,562	39,562 39,558

## **Assistant Coaches - Men's Teams**

For each men's team, indicate whether the assistant coach is male or female, was assigned to the team on a full-time or part-time basis, and whether the coach was employed by the institution on a full-time basis or on a part-time or volunteer basis, by entering a 1 in the appropriate field.

#### **Male Assistant Coaches**

#### **Female Assistant Coaches**

Varsity Teams	Assigned to Team on a Full-Time Basis	Assigned to Team on a Part-Time Basis	Full-Time Institution Employee	Part-Time Institution Employee or Volunteer	Assigned to Team on a Full-Time Basis	Assigned to Team on a Part-Time Basis	Full-Time Institution Employee	Part-Time Institution Employee or Volunteer	Total Assistan
Baseball		1		1					1
Basketball		1		1					1
Golf									0
Rodeo		1		1					1
Soccer		1		1					1
Wrestling		1		1					1
Coaching Position Totals	0	5	0	5	0	0	0	0	5

CAVEAT

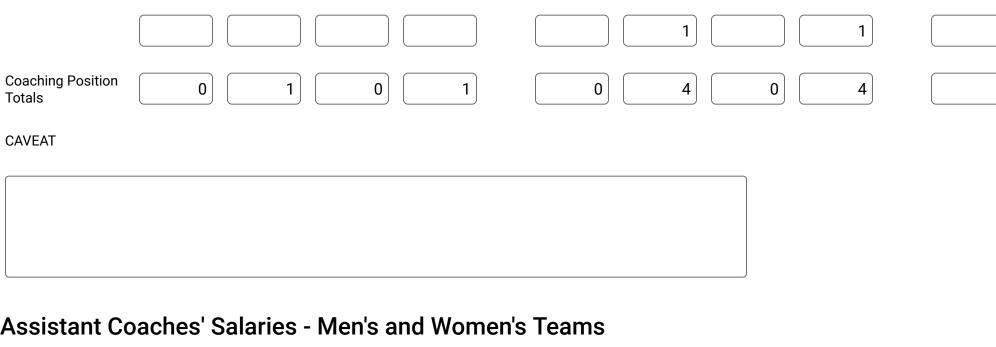
I .			

### Assistant Coaches - Women's Teams

Volleyball

For each women's team, indicate whether the assistant coach is male or female, was assigned to the team on a full-time or part-time basis, and whether the coach was employed by the institution on a full-time basis or on a part-time or volunteer basis, by entering a 1 in the appropriate field.

#### **Male Assistant Coaches Female Assistant Coaches** Varsity Teams Assigned to Assigned to Full-Time Part-Time Assigned to Assigned to Full-Time Part-Time Team on a Institution Team on a Institution Institution Team on a Institution Team on a **Total Assistant** Full-Time Part-Time Employee Employee or Full-Time Employee Employee or Part-Time **Basis Basis** Volunteer Basis Basis Volunteer Coaches Basketball 1 Golf 0 Rodeo 1 1 1 Soccer 1 1 Softball 1



1

5

Enter only salaries and bonuses that your institution pays assistant coaches as compensation for coaching. Do not include benefits on this screen.

Do not include volunteer coaches in calculating the average salary and the Full-Time Equivalent (FTE) Total.

For help calculating the FTE total click on the Instructions link on this screen.

	Men's Teams	Women's Teams	
Average Annual Institutional Salary per Assistant Coaching Position (for coaching duties only)	17,815	17,815	
Number of Assistant Coaching Positions Used to Calculate the Average	5	5	
Number of Volunteer Assistant Coaching Positions (Do not include these coaches in your salary or FTE calculations.)	0	0	
Average Annual Institutional Salary per Full-time equivalent (FTE)	42,825	42,825	
Sum of Full-Time Equivalent (FTE) Positions Used to Calculate the Average	2.08	2.08	

AVEAT								

## Athletically Related Student Aid - Men's and Women's Teams

Athletically related student aid is any scholarship, grant, or other form of financial assistance, offered by an institution, the terms of which require the recipient to participate in a program of intercollegiate athletics at the institution. Other student aid, of which a student-athlete simply happens to be the recipient, is not athletically related student aid. If you do not have any aid to report, enter a 0.

Men's Teams	Women's Teams	Total	
712,406	670,084	1,382,490	
52	48	100%	
	712,406	712,406 670,084	712,406 670,084 1,382,490

## Recruiting Expenses - Men's and Women's Teams

Recruiting expenses are all expenses an institution incurs attributable to recruiting activities. This includes, but is not limited to, expenses for lodging, meals, telephone use, and transportation (including vehicles used for recruiting purposes) for both recruits and personnel engaged in recruiting, and other expenses for official and unofficial visits, and all other expenses related to recruiting. If you do not have any recruiting expenses to report, enter a 0.

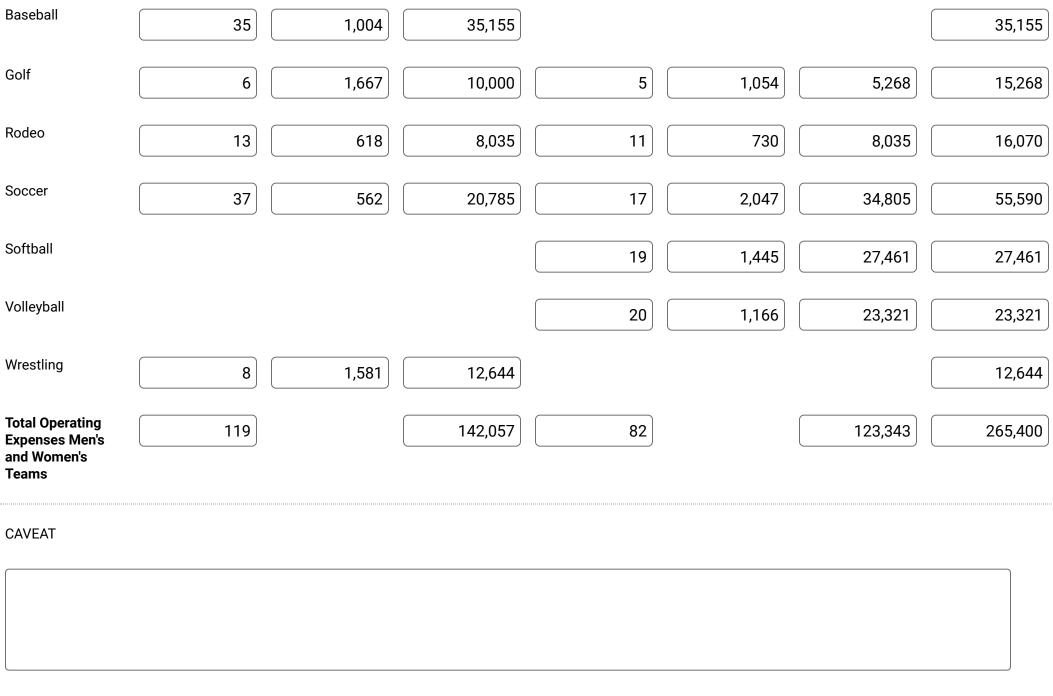
	Men's Teams	Women's Teams	Total
Total	15,000	15,000	30,000
CAVEAT			

## Operating (Game-Day) Expenses - Men's and Women's Teams by Team

Operating expenses are all expenses an institution incurs attributable to home, away, and neutral-site intercollegiate athletic contests (commonly known as "game-day expenses"), for (A) Lodging, meals, transportation, uniforms, and equipment for coaches, team members, support staff (including, but not limited to team managers and trainers), and others; and (B) Officials.

For a sport with a men's team and a women's team that have a combined budget, click here for special instructions. Report actual numbers, not budgeted or estimated numbers. Please do not round beyond the next dollar.

		Men's Teams		,	Women's Teams		
Varsity Teams	Participants	Operating Expenses per Participant	By Team	Participants	Operating Expenses per Participant	By Team	Total Operating Expenses
Basketball	20	2,772	55,438	10	2,445	24,453	79,891



Note: This screen is for game-day expenses only.

# Total Expenses - Men's and Women's Teams

Enter all expenses attributable to intercollegiate athletic activities. This includes appearance guarantees and options, athletically related student aid, contract services, equipment, fundraising activities, operating expenses, promotional activities, recruiting expenses, salaries and benefits, supplies, travel, and any other expenses attributable to intercollegiate athletic activities.

Report actual numbers, not budgeted or estimated numbers. Please do not round beyond the next dollar.

Varsity Teams	Men's Teams	Women's Teams	Total
Basketball	225,918	188,146	414,064
Baseball	268,035		268,035
Golf	88,176	88,176	176,352
Rodeo	111,415	111,415	222,830
Soccer	254,365	262,655	517,020
Softball		253,541	253,541
Volleyball		178,314	178,314
Wrestling	205,908		205,908
Total Expenses of all Sports, Except Football and Basketball, Combined	927,899	894,101	1,822,000
Total Expenses Men's and Women's Teams	1,153,817	1,082,247	2,236,064

Not Allocated by Gender/Sport (Expenses not attributable to a particular sport or

sports)	215,630
Grand Total Expenses	2,451,694
CAVEAT	

## Total Revenues - Men's and Women's Teams

Your total revenues must cover your total expenses.

Enter all revenues attributable to intercollegiate athletic activities. This includes revenues from appearance guarantees and options, an athletic conference, tournament or bowl games, concessions, contributions from alumni and others, institutional support, program advertising and sales, radio and television, royalties, signage and other sponsorships, sport camps, state or other government support, student activity fees, ticket and luxury box sales, and any other revenues attributable to intercollegiate athletic activities.

Report actual numbers, not budgeted or estimated numbers. Please do not round beyond the next dollar.

Varsity Teams	Men's Teams	Women's Teams	Total
Basketball	225,918	188,146	414,064
Baseball	268,035		268,035
Golf	88,176	88,176	176,352
Rodeo	111,415	111,415	222,830

254,365	262,655	517,020
	253,541	253,541
	178,314	178,314
205,908		205,908
927,899	894,101	1,822,000
1,153,817	1,082,247	2,236,064
		215,630
		2,451,694
	927,899	253,541 178,314 205,908 927,899 894,101

# Summary - Men's and Women's Teams

Your Grand Total Revenues must be equal to or greater than your Grand Total Expenses or you will not be able to lock your survey.

		Men's Teams	Women's Teams	Total	
1	Total of Head Coaches' Salaries	180,006	179,988	359,994	
2	Total of Assistant Coaches' Salaries	89,075	89,075	178,150	
3	<u>Total Salaries (Lines 1+2)</u>	269,081	269,063	538,144	
4	Athletically Related Student Aid	712,406	670,084	1,382,490	
5	Recruiting Expenses	15,000	15,000	30,000	
6	Operating (Game-Day) Expenses	142,057	123,343	265,400	
7	Summary of Subset Expenses (Lines 3+4+5+6)	1,138,544	1,077,490	2,216,034	
8	Total Expenses for Teams	1,153,817	1,082,247	2,236,064	
9	Total Expenses for Teams Minus Subset Expenses (Line 8 – Line 7)	15,273	4,757	20,030	
10	Not Allocated Expenses			215,630	
11	Grand Total Expenses (Lines 8+10)			2,451,694	
12	Total Revenues for Teams	1,153,817	1,082,247	2,236,064	
13	Not Allocated Revenues			215,630	

14	<u>Grand Total Revenues (Lines 12+13)</u>			2,451,694
15	<u>Total Revenues for Teams minus Total Expenses for Teams</u> ( <u>Line 12-Line 8</u> )	0	0	0
16	<u>Grand Total Revenues Minus Grand Total Expenses (Line 14- Line 11)</u>			0
То	return to a data entry screen, click on the link in the Navigation Menu. proceed to the Supplemental Information screen, click on the link in the s screen.	Navigation Menu or click	on the "Next" button	on
Th pre Th or	is screen may be used to help the reader better understand the espective student-athlete make an informed choice of an athle is information will be viewable on the EADA public website. Playrite messages to the help desk.  explain specific data entered on a previous screen, please use	etics program. ease do not include t	he names of individ	luals